# **ZANEEN**<sub>®</sub>

## **IMAGINE ROUND RECESSED**

### A35380-

base number	Color	Finishes	Finishes	Finishes	Reflector	Lens
	Temperature	(Diamond)	(Triangle)	(Circle)	Options	Options

1. To build a product code in our configurator select the specify button on the base model # product page

2. To build a manual product code on this datasheet choose from the

options listed below in blue font and add the suffix to the base model #

#### GENERAL

CENTEROLE	
Series: Imagine	
Subseries: Imagi	ne Round
Brand: Prolicht	
Division: Archited	ctural
Mounting Type: F	Recessed
Mounting Location	on: Ceiling
Subcategory: Spe	ots
PHYSICAL	
Shape: Round	
Diameter (mm): 2	210
Diameter (in): 8 <sup>1</sup> /	4
Height (mm): 170	)
Height (in): 6 <sup>11</sup> / <sub>16</sub>	
Ceiling Thickness	s (mm): 10 / 12.5 / 15
Ceiling Thickness	s (in): 3/8 or 1/2 or 9/16
Min. Recessing D	epth (mm): 140
Min. Recessing D	epth (in): 5 ½
Light Distribution	n: Adjustable / Indirect
Weight (kg): 1.4	
Weight (lbs): 3.09	)
MIC / FTG / MYG /	SR / BKV / CWI / CRY / HAB / LAG / UFT / ITA / RUA / RUR / / TWT / LOD / PUS / FRO / FUP / KIA / POP / BLS / SPG /
	1 / CHC / COM / ABZ / JAG / OBR / MOS / ROR Aluminum Die Cast
	ments: D 195mm / 7 11/16"
	ments. D 195mm/ / 11/10
ELECTRICAL	
	(Zhaga Standard)
Input Wattage (W	·
Total Output Wa	•
Dimming: Tri-Mo	de (Non-Dimming and Phase Dimming (120Vac only)

and 0-10V Dimming) Driver Included: No Driver Location: Recessed Housing Driver Type: Constant Current - Universal Input Voltage (V): 120 - 277

#### LED

Number of LEDs: 1	
Color Temperature (°K): 2700 / 3000 / 3500 / 4000	
Max. Delivered Lumen (lm): 1460 / 1521 / 1623 / 1656	
Nominal Lumen (lm): 2160 / 2250 / 2401 / 2450	

Lamp	Life (hrs)	: 50000

Constant Current (MA): 500

OPTICAL

#### Reflector°: 16/32

Optic°: Lens Pack - No Lens / Linear Spread Lens / Honeycomb / Spread Lens

#### Adjustability: Rotational 355°; Tilt 45°

#### RATINGS AND CERTIFICATIONS

Certified By: Certified for North American Standards	
IP rating: IP20	

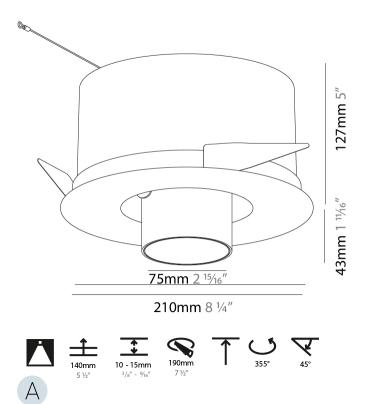
Zaneen Group Inc. © 2024, T 1800-388-3382, F 416-247-9319, www.zaneen.com

Available for International specifications by adding 'INT' at the end of the existing Model #. For assistance on 'custom' specifications, contact zteam@zaneen.com.

In a constant effort to supply the best product, we reserve the right to change specifications or materials without notice. The most recent specification sheets are found at zaneen.com

PROJECT			
ТҮРЕ			
SPECIFIER			
QUANTITY			
DATE			



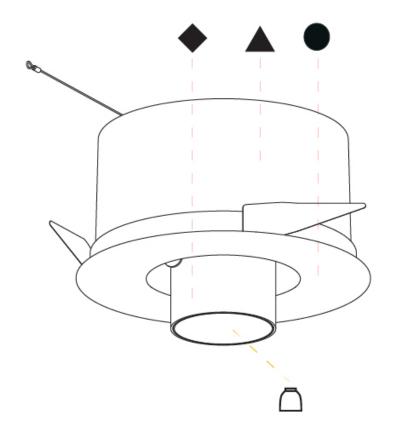


## **IMAGINE ROUND RECESSED**

A35380-

PROJECT

PROJECT			
ТҮРЕ			
SPECIFIER			
QUANTITY			
DATE			



Available for International specifications by adding 'INT' at the end of the existing Model #. For assistance on 'custom' specifications, contact zteam@zaneen.com. In a constant effort to supply the best product, we reserve the right to change specifications or materials without notice. The most recent specification sheets are found at zaneen.com

Д

# **ZANEEN**<sub>®</sub>

## **IMAGINE ROUND RECESSED**

### A35383-

base number	Color Temperature	Finishes (Diamond)	Finishes (Triangle)	Finishes (Circle)	Lens Options	

1. To build a product code in our configurator select the specify button on the base model # product page

2. To build a manual product code on this datasheet choose from the options listed below in blue font and add the suffix to the base model #

#### GENERAL

Series: Imagine         Subseries: Imagine Round         Brand: Prolicht         Division: Architectural         Mounting Type: Recessed         Mounting Location: Ceiling         Subcategory: Spots         PHYSICAL         Shape: Round         Diameter (mm): 210         Diameter (in): 8 <sup>1</sup> / <sub>4</sub> Height (in): 6 <sup>11</sup> / <sub>16</sub> Ceiling Thickness (mm): 10 / 12.5 / 15         Ceiling Thickness (in): 3/8 or 1/2 or 9/16         Min. Recessing Depth (in): 5 <sup>1</sup> / <sub>2</sub> Light Distribution: Adjustable / Indirect         Weight (kg): 1.4         Weight (kg): 1.4         Weight (lbs): 3.09         Fixture Finish: SSR / BKV / CWI / CRY / HAB / LAG / UFT / ITA / RUA / RUR / MIC / FTG / MYG / TWT / LOD / PUS / FRO / FUP / KIA / POP / BLS / SPG / MEY / GOH / GUM / CHC / COM / AEZ / JAG / OBR / MOS / ROR         Fixture Waterial: Aluminum Die Cast         Cut-out Measurements: D 190mm / 7 1/2"         ELECTRICAL       Lamp Type: LED (Zhaga Standard)         Input Wattage (W): 14         Total Output Wattage (W): 12         Dimming: Tri-Mode (Non-Dimming and Phase Dimming (120Vac only) and 0-10V Dimming)         Driver Included: No         Driver Included: No         Driver Ise contant Current - Universal         Housing: See compon	GENERAL
Brand: Prolicht         Division: Architectural         Mounting Type: Recessed         Mounting Location: Ceiling         Subcategory: Spots         PHYSICAL         Shape: Round         Diameter (mm): 210         Diameter (in): 8 <sup>1</sup> / <sub>4</sub> Height (mm): 170         Height (in): 6 <sup>11</sup> / <sub>16</sub> Ceiling Thickness (mm): 10 / 12.5 / 15         Ceiling Thickness (in): 3/8 or 1/2 or 9/16         Min. Recessing Depth (mm): 140         Min. Recessing Depth (in): 5 <sup>1</sup> / <sub>2</sub> Light Distribution: Adjustable / Indirect         Weight (kg): 1.4         Weight (kg): 1.4         Weight (lbs): 3.09         Fixture Finish: SSR / BKV / CWI / CRY / HAB / LAG / UFT / ITA / RUA / RUR / MEY / GOH / GUM / CHC / COM / AEZ / JAG / OBR / MOS / ROR         Fixture Material: Aluminum Die Cast         Cut-out Measurements: D 190mm / 7 1/2"         ELECTRICAL         Lamp Type: LED (Zhaga Standard)         Input Wattage (W): 14         Total Output Wattage (W): 12         Dimming: Tri-Mode (Non-Dimming and Phase Dimming (120Vac only) and 0-10V Dimming)         Driver Included: No         Driver Location: Recessed Housing         Driver Type: Constant Current - Universal         Housing: See components	Series: Imagine
Division: Architectural Mounting Type: Recessed Mounting Location: Ceiling Subcategory: Spots PHYSICAL Shape: Round Diameter (nm): 210 Diameter (in): 8 <sup>1</sup> / <sub>4</sub> Height (nm): 170 Height (in): 6 <sup>11</sup> / <sub>16</sub> Ceiling Thickness (nm): 10 / 12.5 / 15 Ceiling Thickness (in): 3/8 or 1/2 or 9/16 Min. Recessing Depth (nm): 140 Min. Recessing Depth (in): 5 <sup>1</sup> / <sub>2</sub> Light Distribution: Adjustable / Indirect Weight (kg): 1.4 Weight (kg): 3.09 Fixture Finish: SSR / BKV / CWI / CRY / HAB / LAG / UFT / ITA / RUA / RUR / MIC / FTG / MYG / TWT / LOD / PUS / FRO / FUP / KIA / POP / BLS / SPG / MEY / GOH / GUM / CHC / COM / ABZ / JAG / OBR / MOS / ROR Fixture Material: Aluminum Die Cast Cut-out Measurements: D 190mm / 7 1/2" <b>ELECTRICAL</b> Lamp Type: LED (Zhaga Standard) Input Wattage (W): 14 Total Output Wattage (W): 12 Dimming: Tri-Mode (Non-Dimming and Phase Dimming (120Vac only) and 0-10V Dimming) Driver Included: No Driver Location: Recessed Housing Driver Type: Constant Current - Universal Housing: See components Input Voltage (V): 120 - 277 Constant Current (MA): 350	Subseries: Imagine Round
Mounting Type: Recessed Mounting Location: Ceiling Subcategory: Spots PHYSICAL Shape: Round Diameter (im): 210 Diameter (in): $8\frac{1}{4}$ Height (im): 170 Height (in): $6\frac{11}{16}$ Ceiling Thickness (im): 10 / 12.5 / 15 Ceiling Thickness (im): 10 / 12.5 / 15 Ceiling Thickness (im): 10 / 12.5 / 15 Ceiling Thickness (im): 3/8 or 1/2 or 9/16 Min. Recessing Depth (im): $5\frac{1}{2}$ Light Distribution: Adjustable / Indirect Weight (kg): 1.4 Weight (kg): 1.4 Weight (kg): 3.09 Fixture Finish: SSR / BKV / CWI / CRY / HAB / LAG / UFT / ITA / RUA / RUR / MIC / FTG / MYG / TWT / LOD / PUS / FRO / FUP / KIA / POP / BLS / SPG / MEY / GOH / GUM / CHC / COM / ABZ / JAG / OBR / MOS / ROR Fixture Material: Aluminum Die Cast Cut-out Measurements: D 190mm / 7 1/2" ELECTRICAL Lamp Type: LED (Zhaga Standard) Input Wattage (W): 14 Total Output Wattage (W): 12 Dimming: Tri-Mode (Non-Dimming and Phase Dimming (120Vac only) and 0-10V Dimming) Driver Included: No Driver Location: Recessed Housing Driver Type: Constant Current - Universal Housing: See components Input Voltage (V): 120 - 277 Constant Current (MA): 350	Brand: Prolicht
Mounting Location: CeilingSubcategory: SpotsPHYSICALShape: RoundDiameter (mm): 210Diameter (in): $8 \frac{1}{4}$ Height (mm): 170Height (in): $6 \frac{11}{16}$ Ceiling Thickness (mm): 10 / 12.5 / 15Ceiling Thickness (in): 3/8 or 1/2 or 9/16Min. Recessing Depth (in): $5 \frac{1}{2}$ Light Distribution: Adjustable / IndirectWeight (kg): 1.4Weight (kg): 3.09Fixture Finish: SSR / BKV / CWI / CRY / HAB / LAG / UFT / ITA / RUA / RUR / MIC / FTG / MYG / TWT / LOD / PUS / FRO / FUP / KIA / POP / BLS / SPG / MEY / GOH / GUM / CHC / COM / ABZ / JAG / OBR / MOS / RORFixture Material: Aluminum Die CastCut-out Measurements: D 190mm / 7 1/2"ELECTRICALLamp Type: LED (Zhaga Standard) Input Wattage (W): 14Total Output Wattage (W): 12Dimming: Tri-Mode (Non-Dimming and Phase Dimming (120Vac only) and 0-10V Dimming)Driver Included: NoDriver Location: Recessed HousingDriver Type: Constant Current - UniversalHousing: See components Input Voltage (V): 120 - 277 Constant Current (MA): 350	Division: Architectural
Subcategory: SpotsPHYSICALShape: RoundDiameter (mm): 210Diameter (in): $8^{1}_{4}$ Height (mm): 170Height (in): $6^{11}_{16}$ Ceiling Thickness (mm): 10 / 12.5 / 15Ceiling Thickness (in): 3/8 or 1/2 or 9/16Min. Recessing Depth (mm): 140Min. Recessing Depth (in): $5^{1}_{2}$ Light Distribution: Adjustable / IndirectWeight (kg): 1.4Weight (kg): 3.09Fixture Finish: SSR / BKV / CWI / CRY / HAB / LAG / UFT / ITA / RUA / RUR /MIC / FTG / MYG / TWT / LOD / PUS / FRO / FUP / KIA / POP / BLS / SPG /MEY / GOH / GUM / CHC / COM / ABZ / JAG / OBR / MOS / RORFixture Material: Aluminum Die CastCut-out Measurements: D 190mm / 7 1/2"ELECTRICALLamp Type: LED (Zhaga Standard)Input Wattage (W): 14Total Output Wattage (W): 12Dimming: Tri-Mode (Non-Dimming and Phase Dimming (120Vac only)and 0-10V Dimming)Driver Included: NoDriver Location: Recessed HousingDriver Type: Constant Current - UniversalHousing: See componentsInput Voltage (V): 120 - 277Constant Current (MA): 350	Mounting Type: Recessed
PHYSICALShape: RoundDiameter (mm): 210Diameter (in): 8 $\frac{1}{4}$ Height (mm): 170Height (in): 6 $\frac{11}{16}$ Ceiling Thickness (mm): 10 / 12.5 / 15Ceiling Thickness (in): 3/8 or 1/2 or 9/16Min. Recessing Depth (mm): 140Min. Recessing Depth (in): 5 $\frac{1}{2}$ Light Distribution: Adjustable / IndirectWeight (kg): 1.4Weight (lbs): 3.09Fixture Finish: SSR / BKV / CWI / CRY / HAB / LAG / UFT / ITA / RUA / RUR /MIC / FTG / MYG / TWT / LOD / PUS / FRO / FUP / KIA / POP / BLS / SPG /MEY / GOH / GUM / CHC / COM / ABZ / JAG / OBR / MOS / RORFixture Material: Aluminum Die CastCut-out Measurements: D 190mm / 7 1/2" <b>ELECTRICAL</b> Lamp Type: LED (Zhaga Standard)Input Wattage (W): 14Total Output Wattage (W): 12Dimming: Tri-Mode (Non-Dimming and Phase Dimming (120Vac only)and 0-10V Dimming)Driver Included: NoDriver Location: Recessed HousingDriver Type: Constant Current - UniversalHousing: See componentsInput Voltage (V): 120 - 277Constant Current (MA): 350	Mounting Location: Ceiling
Shape: Round Diameter (mm): 210 Diameter (in): 8 <sup>1</sup> / <sub>4</sub> Height (in): 6 <sup>11</sup> / <sub>16</sub> Ceiling Thickness (mm): 10 / 12.5 / 15 Ceiling Thickness (mm): 10 / 12.5 / 15 Ceiling Thickness (in): 3/8 or 1/2 or 9/16 Min. Recessing Depth (in): 5 <sup>1</sup> / <sub>2</sub> Light Distribution: Adjustable / Indirect Weight (kg): 1.4 Weight (kg): 1.4 Weight (lbs): 3.09 Fixture Finish: SSR / BKV / CWI / CRY / HAB / LAG / UFT / ITA / RUA / RUR / MIC / FTG / MYG / TWT / LOD / PUS / FRO / FUP / KIA / POP / BLS / SPG / MEY / GOH / GUM / CHC / COM / ABZ / JAG / OBR / MOS / ROR Fixture Material: Aluminum Die Cast Cut-out Measurements: D 190mm / 7 1/2" <b>ELECTRICAL</b> Lamp Type: LED (Zhaga Standard) Input Wattage (W): 14 Total Output Wattage (W): 12 Dimming: Tri-Mode (Non-Dimming and Phase Dimming (120Vac only) and 0-10V Dimming) Driver Included: No Driver Location: Recessed Housing Driver Type: Constant Current - Universal Housing: See components Input Voltage (V): 120 - 277 Constant Current (MA): 350	Subcategory: Spots
Diameter (mm): 210 Diameter (in): 8 $\frac{1}{4}$ Height (mm): 170 Height (in): 6 $\frac{11}{46}$ Ceiling Thickness (mm): 10 / 12.5 / 15 Ceiling Thickness (mm): 10 / 12.5 / 15 Citrue Firsh: SSR / BKV / CWI / CRY / HAB / LAG / UFT / ITA / RUA / RUR / MIC / FTG / MYG / TWT / LOD / PUS / FRO / FUP / KIA / POP / BLS / SPG / MEY / GOH / GUM / CHC / COM / ABZ / JAG / OBR / MOS / ROR Fixture Material: Aluminum Die Cast Cut-out Measurements: D 190mm / 7 1/2" <b>ELECTRICAL</b> Lamp Type: LED (Zhaga Standard) Input Wattage (W): 14 Total Output Wattage (W): 12 Dimming: Tri-Mode (Non-Dimming and Phase Dimming (120Vac only) and 0-10V Dimming) Driver Included: No Driver Included: No Driver Location: Recessed Housing Driver Type: Constant Current - Universal Housing: See components Input Voltage (V): 120 - 277 Constant Current (MA): 350	PHYSICAL
Diameter (in): 8 $\frac{1}{4}$ Height (mn): 170 Height (in): 6 $\frac{11}{46}$ Ceiling Thickness (mn): 10 / 12.5 / 15 Ceiling Thickness (mn): 3/8 or 1/2 or 9/16 Min. Recessing Depth (mn): 140 Min. Recessing Depth (in): 5 $\frac{1}{2}$ Light Distribution: Adjustable / Indirect Weight (kg): 1.4 Weight (kg): 1.4 Weight (kg): 1.4 Weight (lbs): 3.09 Fixture Finish: SSR / BKV / CWI / CRY / HAB / LAG / UFT / ITA / RUA / RUR / MIC / FTG / MYG / TWT / LOD / PUS / FRO / FUP / KIA / POP / BLS / SPG / MEY / GOH / GUM / CHC / COM / ABZ / JAG / OBR / MOS / ROR Fixture Material: Aluminum Die Cast Cut-out Measurements: D 190mm / 7 1/2" <b>ELECTRICAL</b> Lamp Type: LED (Zhaga Standard) Input Wattage (W): 14 Total Output Wattage (W): 12 Dimming: Tri-Mode (Non-Dimming and Phase Dimming (120Vac only) and 0-10V Dimming) Driver Included: No Driver Location: Recessed Housing Driver Type: Constant Current - Universal Housing: See components Input Voltage (V): 120 - 277 Constant Current (MA): 350	Shape: Round
Diameter (in): 8 $\frac{1}{4}$ Height (mn): 170 Height (in): 6 $\frac{11}{46}$ Ceiling Thickness (mn): 10 / 12.5 / 15 Ceiling Thickness (mn): 3/8 or 1/2 or 9/16 Min. Recessing Depth (mn): 140 Min. Recessing Depth (in): 5 $\frac{1}{2}$ Light Distribution: Adjustable / Indirect Weight (kg): 1.4 Weight (kg): 1.4 Weight (kg): 1.4 Weight (lbs): 3.09 Fixture Finish: SSR / BKV / CWI / CRY / HAB / LAG / UFT / ITA / RUA / RUR / MIC / FTG / MYG / TWT / LOD / PUS / FRO / FUP / KIA / POP / BLS / SPG / MEY / GOH / GUM / CHC / COM / ABZ / JAG / OBR / MOS / ROR Fixture Material: Aluminum Die Cast Cut-out Measurements: D 190mm / 7 1/2" <b>ELECTRICAL</b> Lamp Type: LED (Zhaga Standard) Input Wattage (W): 14 Total Output Wattage (W): 12 Dimming: Tri-Mode (Non-Dimming and Phase Dimming (120Vac only) and 0-10V Dimming) Driver Included: No Driver Location: Recessed Housing Driver Type: Constant Current - Universal Housing: See components Input Voltage (V): 120 - 277 Constant Current (MA): 350	•
Height (mm): 170Height (in): 6 $^{11}/_{16}$ Ceiling Thickness (mm): 10 / 12.5 / 15Ceiling Thickness (in): 3/8 or 1/2 or 9/16Min. Recessing Depth (mm): 140Min. Recessing Depth (in): 5 $\frac{1}{2}$ Light Distribution: Adjustable / IndirectWeight (kg): 1.4Weight (kbs): 3.09Fixture Finish: SSR / BKV / CWI / CRY / HAB / LAG / UFT / ITA / RUA / RUR /MEY / GOH / GUM / CHC / COM / ABZ / JAG / OBR / MOS / RORFixture Material: Aluminum Die CastCut-out Measurements: D 190mm / 7 1/2" <b>ELECTRICAL</b> Lamp Type: LED (Zhaga Standard)Input Wattage (W): 14Total Output Wattage (W): 12Dimming: Tri-Mode (Non-Dimming and Phase Dimming (120Vac only)and 0-10V Dimming)Driver Included: NoDriver Type: Constant Current - UniversalHousing: See componentsInput Voltage (V): 120 - 277Constant Current (MA): 350	
Height (in): 6 <sup>11</sup> / <sub>16</sub> Ceiling Thickness (mm): 10 / 12.5 / 15         Ceiling Thickness (in): 3/8 or 1/2 or 9/16         Min. Recessing Depth (mm): 140         Min. Recessing Depth (in): 5 <sup>1</sup> / <sub>2</sub> Light Distribution: Adjustable / Indirect         Weight (kg): 1.4         Weight (lbs): 3.09         Fixture Finish: SSR / BKV / CWI / CRY / HAB / LAG / UFT / ITA / RUA / RUR / MIC / FTG / MYG / TWT / LOD / PUS / FRO / FUP / KIA / POP / BLS / SPG / MEY / GOH / GUM / CHC / COM / ABZ / JAG / OBR / MOS / ROR         Fixture Material: Aluminum Die Cast         Cut-out Measurements: D 190mm / 7 1/2" <b>ELECTRICAL</b> Lamp Type: LED (Zhaga Standard)         Input Wattage (W): 14         Total Output Wattage (W): 12         Dimming: Tri-Mode (Non-Dimming and Phase Dimming (120Vac only) and 0-10V Dimming)         Driver Included: No         Driver Included: No         Driver See components         Input Voltage (V): 120 - 277         Constant Current (MA): 350	
Ceiling Thickness (mm): 10 / 12.5 / 15 Ceiling Thickness (in): 3/8 or 1/2 or 9/16 Min. Recessing Depth (mm): 140 Min. Recessing Depth (in): 5 ½ Light Distribution: Adjustable / Indirect Weight (kg): 1.4 Weight (kg): 1.4 Weight (lbs): 3.09 Fixture Finish: SSR / BKV / CWI / CRY / HAB / LAG / UFT / ITA / RUA / RUR / MIC / FTG / MYG / TWT / LOD / PUS / FRO / FUP / KIA / POP / BLS / SPG / MEY / GOH / GUM / CHC / COM / ABZ / JAG / OBR / MOS / ROR Fixture Material: Aluminum Die Cast Cut-out Measurements: D 190mm / 7 1/2" <b>ELECTRICAL</b> Lamp Type: LED (Zhaga Standard) Input Wattage (W): 14 Total Output Wattage (W): 12 Dimming: Tri-Mode (Non-Dimming and Phase Dimming (120Vac only) and 0-10V Dimming) Driver Included: No Driver Location: Recessed Housing Driver Type: Constant Current - Universal Housing: See components Input Voltage (V): 120 - 277 Constant Current (MA): 350	
Ceiling Thickness (in): 3/8 or 1/2 or 9/16 Min. Recessing Depth (im): 140 Min. Recessing Depth (in): 5 ½ Light Distribution: Adjustable / Indirect Weight (kg): 1.4 Weight (kg): 1.4 Weight (lbs): 3.09 Fixture Finish: SSR / BKV / CWI / CRY / HAB / LAG / UFT / ITA / RUA / RUR / MIC / FTG / MYG / TWT / LOD / PUS / FRO / FUP / KIA / POP / BLS / SPG / MEY / GOH / GUM / CHC / COM / ABZ / JAG / OBR / MOS / ROR Fixture Material: Aluminum Die Cast Cut-out Measurements: D 190mm / 7 1/2" <b>ELECTRICAL</b> Lamp Type: LED (Zhaga Standard) Input Wattage (W): 12 Dimming: Tri-Mode (Non-Dimming and Phase Dimming (120Vac only) and 0-10V Dimming) Driver Included: No Driver Location: Recessed Housing Driver Type: Constant Current - Universal Housing: See components Input Voltage (V): 120 - 277 Constant Current (MA): 350	0
Min. Recessing Depth (mm): 140 Min. Recessing Depth (in): 5 <sup>1</sup> / <sub>2</sub> Light Distribution: Adjustable / Indirect Weight (kg): 1.4 Weight (kg): 3.09 Fixture Finish: SSR / BKV / CWI / CRY / HAB / LAG / UFT / ITA / RUA / RUR / MIC / FTG / MYG / TWT / LOD / PUS / FRO / FUP / KIA / POP / BLS / SPG / MEY / GOH / GUM / CHC / COM / ABZ / JAG / OBR / MOS / ROR Fixture Material: Aluminum Die Cast Cut-out Measurements: D 190mm / 7 1/2" <b>ELECTRICAL</b> Lamp Type: LED (Zhaga Standard) Input Wattage (W): 14 Total Output Wattage (W): 12 Dimming: Tri-Mode (Non-Dimming and Phase Dimming (120Vac only) and 0-10V Dimming) Driver Included: No Driver Location: Recessed Housing Driver Type: Constant Current - Universal Housing: See components Input Voltage (V): 120 - 277 Constant Current (MA): 350	
Light Distribution: Adjustable / Indirect Weight (kg): 1.4 Weight (lbs): 3.09 Fixture Finish: SSR / BKV / CWI / CRY / HAB / LAG / UFT / ITA / RUA / RUR / MIC / FTG / MYG / TWT / LOD / PUS / FRO / FUP / KIA / POP / BLS / SPG / MEY / GOH / GUM / CHC / COM / ABZ / JAG / OBR / MOS / ROR Fixture Material: Aluminum Die Cast Cut-out Measurements: D 190mm / 7 1/2" <b>ELECTRICAL</b> Lamp Type: LED (Zhaga Standard) Input Wattage (W): 12 Dimming: Tri-Mode (Non-Dimming and Phase Dimming (120Vac only) and 0-10V Dimming) Driver Included: No Driver Location: Recessed Housing Driver Type: Constant Current - Universal Housing: See components Input Voltage (V): 120 - 277 Constant Current (MA): 350	
Light Distribution: Adjustable / Indirect Weight (kg): 1.4 Weight (lbs): 3.09 Fixture Finish: SSR / BKV / CWI / CRY / HAB / LAG / UFT / ITA / RUA / RUR / MIC / FTG / MYG / TWT / LOD / PUS / FRO / FUP / KIA / POP / BLS / SPG / MEY / GOH / GUM / CHC / COM / ABZ / JAG / OBR / MOS / ROR Fixture Material: Aluminum Die Cast Cut-out Measurements: D 190mm / 7 1/2" <b>ELECTRICAL</b> Lamp Type: LED (Zhaga Standard) Input Wattage (W): 12 Dimming: Tri-Mode (Non-Dimming and Phase Dimming (120Vac only) and 0-10V Dimming) Driver Included: No Driver Location: Recessed Housing Driver Type: Constant Current - Universal Housing: See components Input Voltage (V): 120 - 277 Constant Current (MA): 350	Min. Recessing Depth (in): $5\frac{1}{2}$
Weight (lbs): 3.09         Fixture Finish: SSR / BKV / CWI / CRY / HAB / LAG / UFT / ITA / RUA / RUR /         MIC / FTG / MYG / TWT / LOD / PUS / FRO / FUP / KIA / POP / BLS / SPG /         MEY / GOH / GUM / CHC / COM / ABZ / JAG / OBR / MOS / ROR         Fixture Material: Aluminum Die Cast         Cut-out Measurements: D 190mm / 7 1/2" <b>ELECTRICAL</b> Lamp Type: LED (Zhaga Standard)         Input Wattage (W): 14         Total Output Wattage (W): 12         Dimming: Tri-Mode (Non-Dimming and Phase Dimming (120Vac only)         and 0-10V Dimming)         Driver Included: No         Driver Location: Recessed Housing         Driver Type: Constant Current - Universal         Housing: See components         Input Voltage (V): 120 - 277         Constant Current (MA): 350	
Fixture Finish: SSR / BKV / CWI / CRY / HAB / LAG / UFT / ITA / RUA / RUR / MIC / FTG / MYG / TWT / LOD / PUS / FRO / FUP / KIA / POP / BLS / SPG / MEY / GOH / GUM / CHC / COM / ABZ / JAG / OBR / MOS / ROR Fixture Material: Aluminum Die Cast Cut-out Measurements: D 190mm / 7 1/2" ELECTRICAL Lamp Type: LED (Zhaga Standard) Input Wattage (W): 14 Total Output Wattage (W): 12 Dimming: Tri-Mode (Non-Dimming and Phase Dimming (120Vac only) and 0-10V Dimming) Driver Included: No Driver Location: Recessed Housing Driver Type: Constant Current - Universal Housing: See components Input Voltage (V): 120 - 277 Constant Current (MA): 350	Weight (kg): 1.4
MIC / FTG / MYG / TWT / LOD / PUS / FRO / FUP / KIA / POP / BLS / SPG / MEY / GOH / GUM / CHC / COM / ABZ / JAG / OBR / MOS / ROR Fixture Material: Aluminum Die Cast Cut-out Measurements: D 190mm / 7 1/2" ELECTRICAL Lamp Type: LED (Zhaga Standard) Input Wattage (W): 14 Total Output Wattage (W): 12 Dimming: Tri-Mode (Non-Dimming and Phase Dimming (120Vac only) and 0-10V Dimming) Driver Included: No Driver Included: No Driver Location: Recessed Housing Driver Type: Constant Current - Universal Housing: See components Input Voltage (V): 120 - 277 Constant Current (MA): 350	Weight (lbs): 3.09
MEY / GOH / GUM / CHC / COM / ABZ / JAG / OBR / MOS / ROR         Fixture Material: Aluminum Die Cast         Cut-out Measurements: D 190mm / 7 1/2"         ELECTRICAL         Lamp Type: LED (Zhaga Standard)         Input Wattage (W): 14         Total Output Wattage (W): 12         Dimming: Tri-Mode (Non-Dimming and Phase Dimming (120Vac only) and 0-10V Dimming)         Driver Included: No         Driver Location: Recessed Housing         Driver Type: Constant Current - Universal         Housing: See components         Input Voltage (V): 120 - 277         Constant Current (MA): 350	Fixture Finish: SSR / BKV / CWI / CRY / HAB / LAG / UFT / ITA / RUA / RUR /
Fixture Material: Aluminum Die Cast Cut-out Measurements: D 190mm / 7 1/2" ELECTRICAL Lamp Type: LED (Zhaga Standard) Input Wattage (W): 14 Total Output Wattage (W): 12 Dimming: Tri-Mode (Non-Dimming and Phase Dimming (120Vac only) and 0-10V Dimming) Driver Included: No Driver Included: No Driver Location: Recessed Housing Driver Type: Constant Current - Universal Housing: See components Input Voltage (V): 120 - 277 Constant Current (MA): 350	
Cut-out Measurements: D 190mm / 7 1/2"  ELECTRICAL Lamp Type: LED (Zhaga Standard) Input Wattage (W): 14 Total Output Wattage (W): 12 Dimming: Tri-Mode (Non-Dimming and Phase Dimming (120Vac only) and 0-10V Dimming) Driver Included: No Driver Location: Recessed Housing Driver Type: Constant Current - Universal Housing: See components Input Voltage (V): 120 - 277 Constant Current (MA): 350	
ELECTRICAL Lamp Type: LED (Zhaga Standard) Input Wattage (W): 14 Total Output Wattage (W): 12 Dimming: Tri-Mode (Non-Dimming and Phase Dimming (120Vac only) and 0-10V Dimming) Driver Included: No Driver Included: No Driver Location: Recessed Housing Driver Type: Constant Current - Universal Housing: See components Input Voltage (V): 120 - 277 Constant Current (MA): 350	
Lamp Type: LED (Zhaga Standard) Input Wattage (W): 14 Total Output Wattage (W): 12 Dimming: Tri-Mode (Non-Dimming and Phase Dimming (120Vac only) and 0-10V Dimming) Driver Included: No Driver Location: Recessed Housing Driver Type: Constant Current - Universal Housing: See components Input Voltage (V): 120 - 277 Constant Current (MA): 350	Cut-out measurements: D 190mm / 7 1/2"
Input Wattage (W): 14 Total Output Wattage (W): 12 Dimming: Tri-Mode (Non-Dimming and Phase Dimming (120Vac only) and 0-10V Dimming) Driver Included: No Driver Location: Recessed Housing Driver Type: Constant Current - Universal Housing: See components Input Voltage (V): 120 - 277 Constant Current (MA): 350	ELECTRICAL
Total Output Wattage (W): 12 Dimming: Tri-Mode (Non-Dimming and Phase Dimming (120Vac only) and 0-10V Dimming) Driver Included: No Driver Location: Recessed Housing Driver Type: Constant Current - Universal Housing: See components Input Voltage (V): 120 - 277 Constant Current (MA): 350	Lamp Type: LED (Zhaga Standard)
Dimming: Tri-Mode (Non-Dimming and Phase Dimming (120Vac only) and 0-10V Dimming) Driver Included: No Driver Location: Recessed Housing Driver Type: Constant Current - Universal Housing: See components Input Voltage (V): 120 - 277 Constant Current (MA): 350	Input Wattage (W): 14
and 0-10V Dimming) Driver Included: No Driver Location: Recessed Housing Driver Type: Constant Current - Universal Housing: See components Input Voltage (V): 120 - 277 Constant Current (MA): 350	
Driver Location: Recessed Housing Driver Type: Constant Current - Universal Housing: See components Input Voltage (V): 120 - 277 Constant Current (MA): 350	
Driver Type: Constant Current - Universal Housing: See components Input Voltage (V): 120 - 277 Constant Current (MA): 350	Driver Included: No
Housing: See components Input Voltage (V): 120 - 277 Constant Current (MA): 350	Driver Location: Recessed Housing
Input Voltage (V): 120 - 277 Constant Current (MA): 350	Driver Type: Constant Current - Universal
Constant Current (MA): 350	Housing: See components
	Input Voltage (V): 120 - 277
LED	Constant Current (MA): 350
	LED
Number of LEDs: 1	

Number	of	LEDs: 1	

Color Temperature (°K): 2700 / 3000 / 3500 / 4000	
Max. Delivered Lumen (lm): 1124 / 1210 / 1258 / 1284	
Nominal Lumen (lm): 1246 / 1342 / 1396 / 1424	
CRI: >90 CRI	

Lamp Life (hrs): 50000

#### OPTICAL

Reflector°: 12

Optic<sup>o</sup>: Lens Pack - No Lens / Linear Spread Lens / Honeycomb / Spread Lens

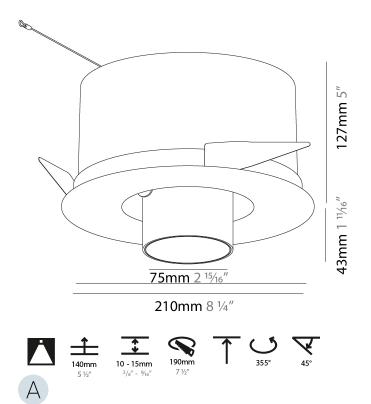
Adjustability: Rotational 355°; Tilt 45°

#### **RATINGS AND CERTIFICATIONS**

Certified By: Certified for North American Standards IP rating: IP20

PROJECT			
TYPE			
SPECIFIER			
QUANTITY			
DATE			





Zaneen Group Inc. © 2024, T 1800-388-3382, F 416-247-9319, www.zaneen.com

Available for International specifications by adding 'INT' at the end of the existing Model #. For assistance on 'custom' specifications, contact zteam@zaneen.com.

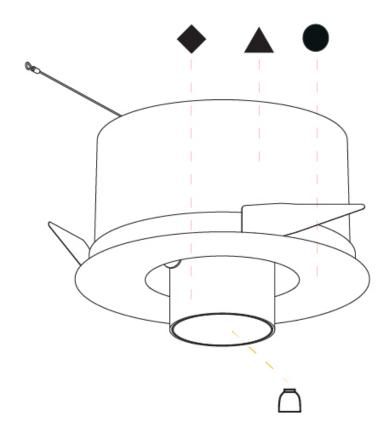
In a constant effort to supply the best product, we reserve the right to change specifications or materials without notice. The most recent specification sheets are found at zaneen.com

**IMAGINE ROUND RECESSED** 

A35383-

PROJECT

PROJECT			
ТҮРЕ			
SPECIFIER			
QUANTITY			
DATE			



Available for International specifications by adding 'INT' at the end of the existing Model #. For assistance on 'custom' specifications, contact zteam@zaneen.com. In a constant effort to supply the best product, we reserve the right to change specifications or materials without notice. The most recent specification sheets are found at zaneen.com

Д

# IMAGINE

COLOR FINISH CHART

**Fixture Finish** 

PRO IFCT

PROJECT			
ТҮРЕ			
SPECIFIER			
QUANTITY			
DATE			

Sparkling Silver - 01 (SSR)	Black Velvet - 02 (BKV)	Crystal White - 03 (CWI)	Creamy - 04 (CRY)	Hampton Bay - 05 (HAB)	Lagoon - 06 (LAG)
Urban Forest - 07 (UFT)	In the Army - 08 (ITA)	Rusty Angel - 09 (RUA)	Rusty Rush - 10 (RUR)	Milk and Chocolate - 11 (MIC)	Fade to Gray - 12 (FTG)
Mysterious Gray - 13 (MYG)	Twilight - 14 (TWT)	Lost Dream - 15 (LOD)	Purple Sky - 16 (PUS)	Fresh Oh - 17 (FRO)	Funky P 18 (FUP)
Kissing Aphrodite - 19 (KIA)	Poseidon's Paradise - 20 (POP)	Blue Sky - 21 (BLS)	Spring Green - 22 (SPG)	Mellow Yellow - 23 (MEY)	Golden Heart - 24 (GOH)
Gun Metal - 25 (GUM)	Champagne Cream - 26 (CHC)	Copper Mine - 27 (COM)	Ancient Bronze - 28 (ABZ)	Jazz Gold - 29 (JAG)	Olive Breeze - 30 (OBR)
Moonlight Silver - 31 (MOS)	Rosewood Red - 32 (ROR)				

Digital: Not all screens are calibrated the same, and therefore, colors will appear differently betwee Physical: When texture is involved, there will be variations in color, character and tone within a pro

and between product families.

Gun Metal: No Gun Metal finish is alike. It combines a mixture of transparent and black color particles and success a highly individual effect and no luminaire being identical.

Available for International specifications by adding 'INT' at the end of the existing Model #. For assistance on 'custom' specifications, contact zteam@zaneen.com. In a constant effort to supply the best product, we reserve the right to change specifications or materials without notice. The most recent specification sheets are found at zaneen.com

### IMAGINE

PROJECT

TYPE

SPECIFIER QUANTITY

DATE

# LEGEND

_					
_↓_	floor-mounted	¥	pivotable	$\circledast$	special LED (upon request) RGB, RGBW, tunable, gold+, meat+, art+, fashion+
$\overline{}$	wall and ceiling: recessed and surface mounted	S	rotating	0	warm dim / natural dimming LED
$\uparrow$	ceiling-mounted and wall-mounted	Œ	illuminate tilted	Ø	rechargeable battery powered
$\rightarrow$	wall-mounted	T	color of suspension cable	1111 1140	fixture with natural vivid LED (upon request)
Y	omni-directional light distribution	÷	length of suspension cable	CRI	color rendering index
Ä	direct light distribution	Δ	reflector degree selection	<b>°K</b>	color temperature
X	direct/indirect light distribution	s s	super spot	LM	lumen (luminous flux)
Y	indirect light distribution	¥.	lens	(₩	efficacy (lumens per watt)
	asymmetric light distribution	Ð	lens pack	UGR	Unified Glare Rating (UGR) range from 5-40
	aura light distribution	0	shine ring	318	marine grade (AISI 316 stainless steel)
R	round wall or ceiling cut-out	$\odot$	integrated shine ring with diffuser	٢	walk on
5	square wall or ceiling cut-out	Ċ	free individual colors 01-29	۲	drive on
d d	the supplied jig specifies the cutout dimensions	Ċ	individual colors: 00 (free of charge), 01-25 (extra charge)	DSC	Dark Sky Compliance
<b>(</b> +,+)	minimum distance (meters) lamp - object	۲	luminaire part to be colored (F1)	Ġ	Americans with Disabilities Act (less than 4" off the wall located between 27"-84" from floor)
£	recessed depth		luminaire part to be colored (F2)		lamp protected against explosion
	ceiling thickness in mm		luminaire part to be colored (F3)		blown glass using traditional methods by master glass blower
	ceiling thickness selection		luminaire part to be colored (F4)	(ه)	acoustic material
	dimmable DP (phase), DV (0-10V), DD (dali), DS (step-dim)		luminaire part to be colored (F5)		protection class I, protection insulation
<b>6</b>	included or excluded LED driver/transformer/ control gear		color of 3-circuit adaptor		protection class II, protection insulation
У	separately switchable	$\odot$	indirect diffuser		ETL Certified to UL and CSA Standards
シリ	sensor	D	direct diffuser	c (UL) us	UL Certified to UL and CSA Standards
	remote control	$\boldsymbol{\Theta}$	ball-proof (upon request)	SP:	CSA Certified to UL and CSA Standards
2	available upon request	U	accessory	$(\mathbb{Z})$	Certified for North American Standards

### **IP RATING**

IP20	protected against ingress of solid bodies greater than 12.5mm (finger)
IP33	protected against ingress of solid bodies greater than 2.5mm protected against sprays of water up to 60 degrees from the vertical (rain)
IP40	protected against ingress of solid bodies greater than 1mm (wire) no protection against the ingress of moisture
IP43	protected against ingress of solid bodies greater than 1mm (wire) protected against sprays of water up to 60 degrees from the vertical (rain)
IP44	protected against ingress of solid bodies greater than 1mm (wire) protected against water splashed from all directions
IP54	protected against limited ingress of dust (wet rooms/covered outdoor areas) protected against water splashed from all directions
IP65	protected against ingress of dust protected against jets of water
IP66	protected against ingress of dust protected against powerful jets of water or heavy seas
IP67	protected against ingress of dust protected against immersion of water between 15cm - 1m for 30 minutes
IP68	protected against ingress of dust protected against immersion of water under pressure for long periods

### **IK RATING**

КОТ	protected against 0.14 joules impact (equivalent to 0.25kg mass dropped from 56mm above the surface)
IK02	protected against 0.2 joules impact (equivalent to 0.25kg mass dropped from 80mm above the surface)
КОЗ	protected against 0.35 joules impact (equivalent to 0.25kg mass dropped from 140mm above the surface)
КО4	protected against 0.5 joules impact (equivalent to 0.25kg mass dropped from 200mm above the surface)
КО5	protected against 0.7 joules impact (equivalent to 0.25kg mass dropped from 280mm above the surface)
IKO6	protected against 1 joules impact (equivalent to 0.25kg mass dropped from 400mm above the surface)
КОТ	protected against 2 joules impact (equivalent to 0.5kg mass dropped from 400mm above the surface)
КОВ	protected against 5 joules impact (equivalent to 1.7kg mass dropped from 300mm above the surface)
КО9	protected against 10 joules impact (equivalent to 5.0kg mass dropped from 200mm above the surface)
К10	protected against 20 joules impact (equivalent to 5.0kg mass dropped from 400mm above the surface)

In a constant effort to supply the best product, we reserve the right to change specifications or materials without notice. The most recent specification sheets are found at zaneen.com